## 2010-2011 GMT Reports for District (or Undistricted) District 17 O

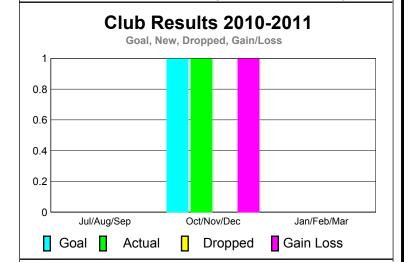
-40 -50

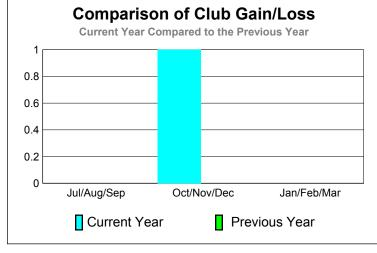
Jul/Aug/Sep

Current Year



		<u>Club</u> <b>201</b>		<u>Clubs</u> 2009-2010	
Month	New Club Goal	Actual New <u>Clubs</u>	Actual Dropped <u>Clubs</u>	Gain/ Loss of <u>Clubs</u>	Gain/ Loss of <u>Clubs</u>
Jul/Aug/Sep	0	0	0	0	0
Oct/Nov/Dec	1	1	0	1	0
Jan/Feb/Mar	0	0	0	0	0
Totals	1	1	0	1	0





## YTD Status Quo Clubs 2010-2011

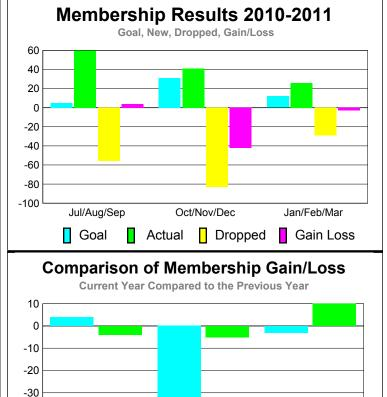
Status Quo Clubs Compared to Status Quo Members

6
4
2
0
-2
-4
-6

Jul/Aug/Sep Oct/Nov/Dec Jan/Feb/Mar

Status Quo Clubs Total Status Quo Members

<u>N</u>	<u> Aember</u>	<u>Membership</u>						
	201	2009-2010						
Net Memb	Actual New	Actual Dropped	Gain/ Loss of	Gain/ Loss of				
				<u>Memb</u> -4				
31	41	-83	-42	- <del></del> -5				
12	26	-29	-3	10				
48	127	-168	-41	1				
	Net Memb Goal 5 31 12	Member           201           Net Memb         Actual New           Goal         Memb           5         60           31         41           12         26	Membership Result           2010-2011           Net Memb Memb         Actual Dropped Memb           5         60         -56           31         41         -83           12         26         -29	Membership Results           2010-2011           Net Memb Memb         Actual Dropped Loss of Memb         Memb Memb           5         60         -56         4           31         41         -83         -42           12         26         -29         -3				



## Gender Comparison 2010-2011

Oct/Nov/Dec

Jan/Feb/Mar

Previous Year

